D **Project-Based Learning**

A Real-World Activity

Elevates Engagement & Creativity

Gets Students to Think Like Business Owners!

Formal m **Business** Plan for Entrepreneur: **JAKE SCOTT** FOOD **JAKE'S** EATS 20 Jessop Rd Pittsburgh, PA


Engaging • Entrepreneurship• Real World!

BUSINESS EDUCATION WITH Penise Leigh





converts	easily from Go	
🔥 Search results - Google Drive 🛛 🗙	🔲 Business Plan Project - Google S 🗙 🔲 Business Plan Proje	ect Visual - Go 🗙 📔 🗄 Business Plan Pro
\leftrightarrow \rightarrow C \triangle \triangleq docs.google.co	om/presentation/d/1n1-mswNhjKlpQilGN3tW2D3opmOO	5g8jFWzFAfpwtx0/edit#slide=id.g25c0
★ Bookmarks 💶 PowerSchool ★ Boo	okmark Manager 🛛 Book workshop 📑 Sas 🔿 Meta Bus	siness Suite 🛛 🗙 Ads Manager - Ma 🧕
Business Plan Project ☆ ⊡ ⊘ File Edit View Insert Format Slid Q □ New □ Open C 1 →] Import slides		yout Theme Transition
 Make a copy ♣+ Share ➡ Email ➡ Download 	Change the font color, size, and style if you would like.	Executive
	New ODP Document (.odp) PDF Document (.pdf) Plain Text (.txt) JPEG image (.jpg, current slide) PNG image (.png, current slide) Scalable Vector Graphics (.svg, current slide)	Click to add text
3 Substitution of the second	> Download -> M	licrosoft Po
4 Print C	trl+P	



e Summary

werPoint

The materials included with this resource provide the teacher with **step-by-step instructions** for students to prepare their Business Plan.

Step 1:

An instructional presentation to show your students before the project begins. This PowerPoint is only to be used to generate discussion on "What is a Business Plan?" & "What is it used for?" Use this discussion to get your students to decide what type of business would get them excited to create a business plan.

Step 2:

Create a cover for their formal business plan folder.

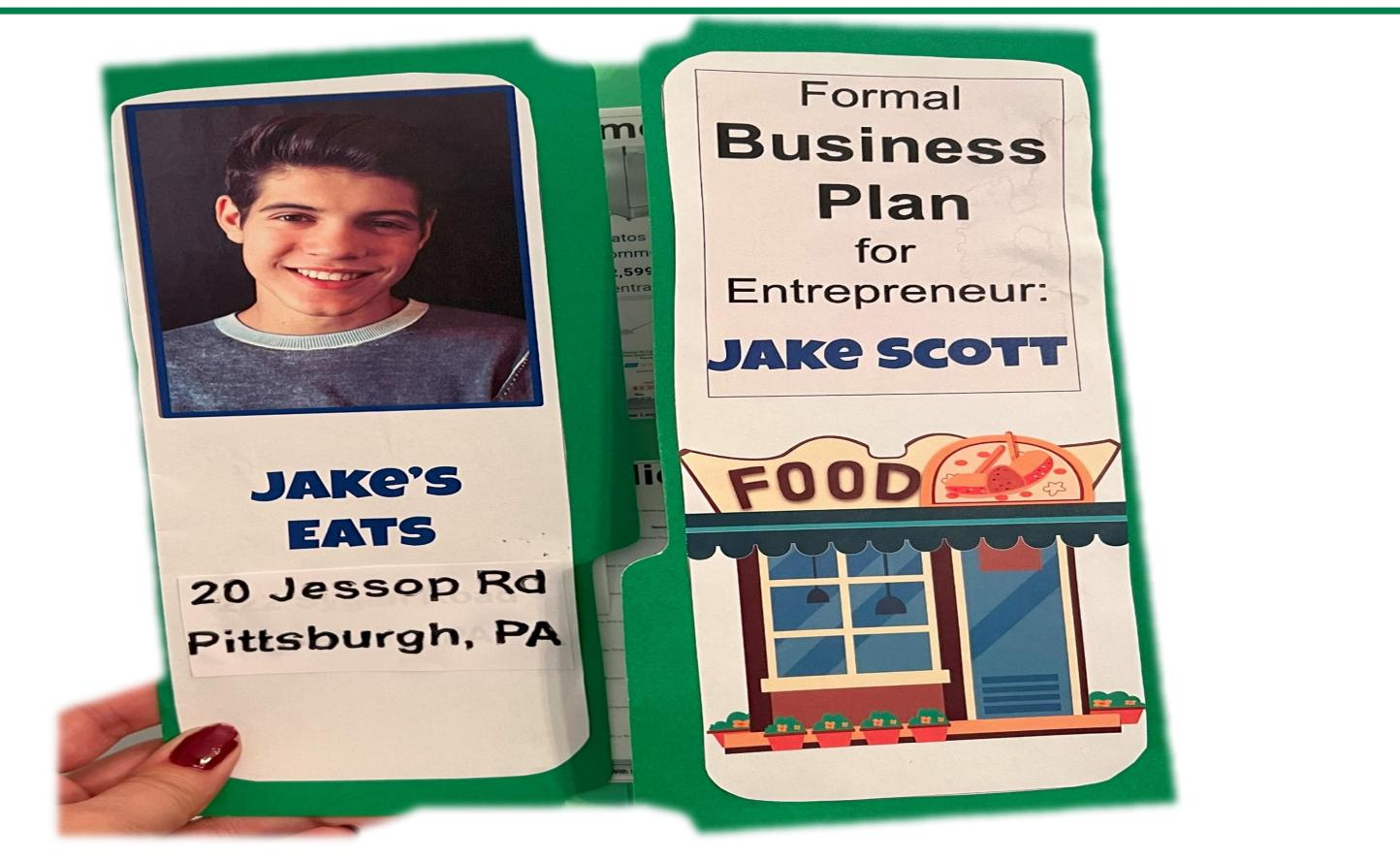
Step 3:

Students complete the components of their Business Plan.

Step 4:

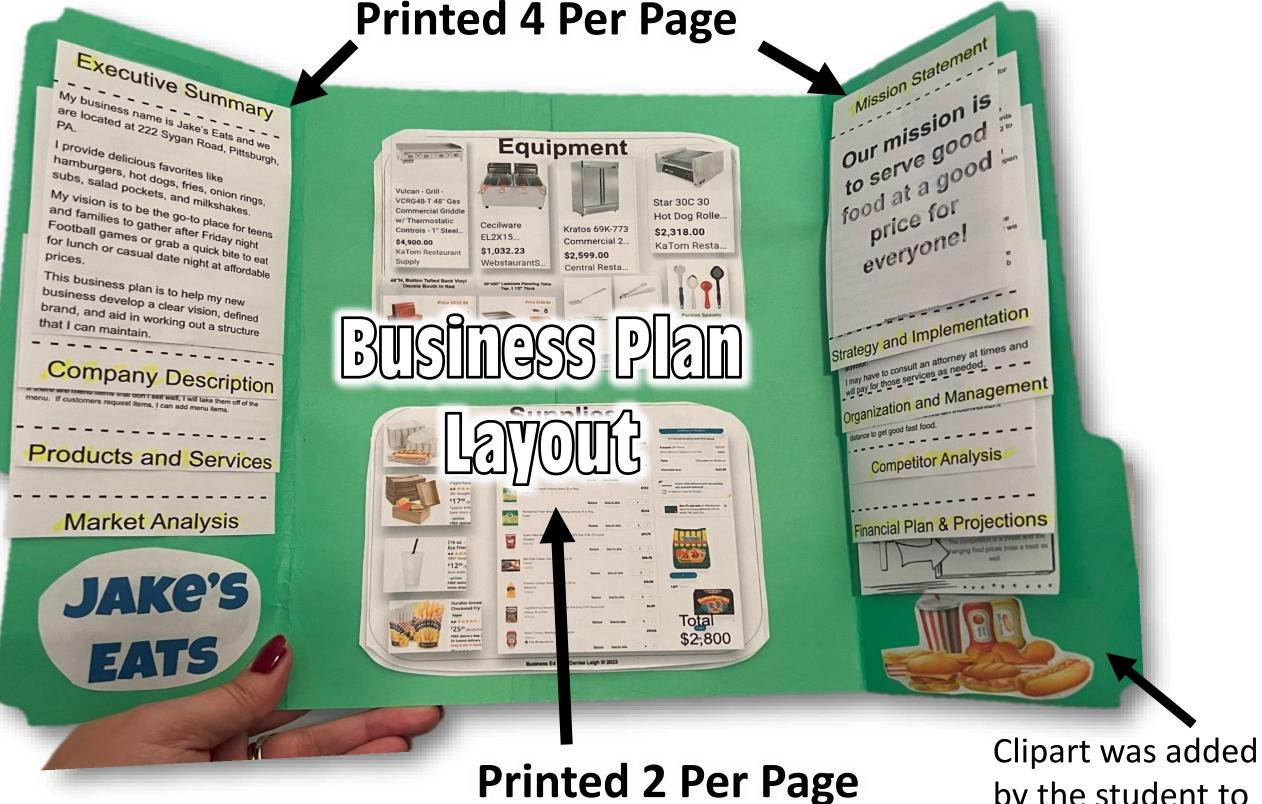
Students gather images of supplies and equipment needed for their start-up business. Students must 'shop' within a fixed budget.





The Formal Business Plan Project layout -The green folder is a regular, pocketless folder folded in this shape.

Printed 4 Per Page



Inside the Business Plan Folder

by the student to add interest.

Hi! My name is Denise Leigh. I have been teaching Business
Education for over 25 years! I love collaborating with business educators all over the world. I am a 2022 Pennsylvania
Teacher of the Year Finalist and relentless lifetime learner and lover of everything education. Engaging students and connecting them to their world is my jam!
Thank you for exploring my resources and sharing my passion for BUSINESS EDUCATION!

Denise Leigh is an expert on student-led instruction. She was featured on CBS Pittsburgh for her City Collaborative[™] Project-Based Business Education (PBL) Classroom.





