
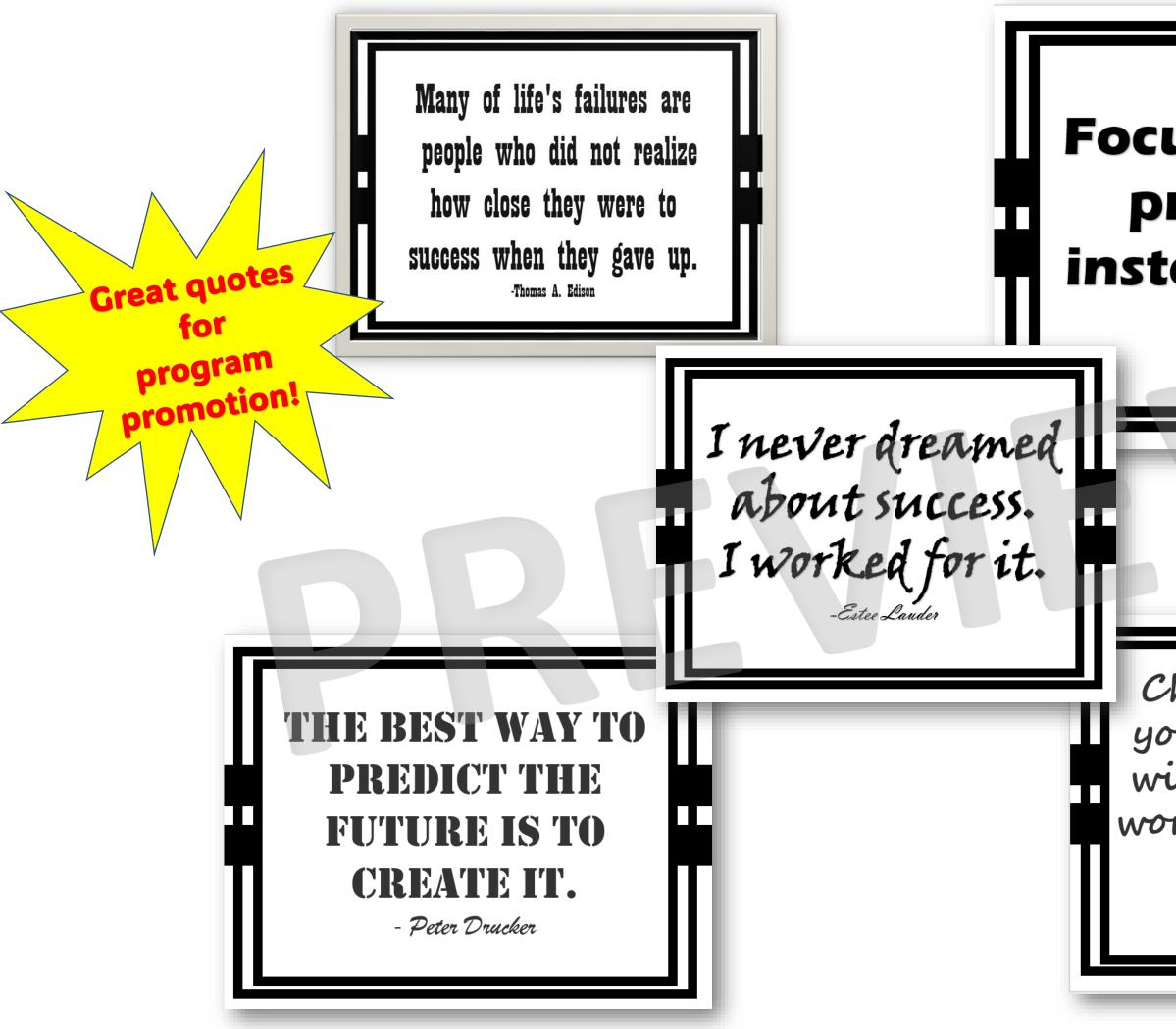
# Business Education **Promotional Bulletin Board Set**



## Easy to **PRINT, CUT, AND DISPLAY!** BUSINESS EDUCATION WITH Perise Leigh








## Focus on being productive instead of busy! -Tim Ferris

	<b>- 1</b>
hoose a job that	
n love, and you	ш.
ll never have to	
rk a day in your	
life.	
— Confucius.	
	-







These course names and skills are a full sheet. I printed these "2 per slide" to get this size in the photo.

paper behind each letter.

4. Laminate, if you wish.

### 1. Print out the file.

### 2. Cut the letters apart.

## **3. Place black**

- (or colored)

### I used black clothes pins to pin each letter on black rope. You can also punch a hole in the top corner of each letter and string them. Banner letters can also simply be stapled on a bulletin board.

## **Teacher Testimonials**





I am **impressed the professional look** of this bulletin board. Great way to advertise your program in the classroom!

**Love** this resources. Will use it year after year! Helpful to decor my class!

## 

This makes a great bulletin board for advertising our classes in the business department.

## 

**Love** this bulletin board. It's been a **great addition** to my business classroom this year!



I am using this to add to my word wall. It was absolutely fabulous.

Hi! My name is Denise Leigh. I have been teaching Business
Education for over 25 years! I love collaborating with business educators all over the world. I am a 2022 Pennsylvania
Teacher of the Year Finalist and relentless lifetime learner and lover of everything education. Engaging students and connecting them to their world is my jam!
Thank you for exploring my resources and sharing my passion for BUSINESS EDUCATION!

Denise Leigh is an expert on student-led instruction. She was featured on CBS Pittsburgh for her City Collaborative<sup>™</sup> Project-Based Business Education (PBL) Classroom.

